^{from} Dance Happy Dancewear

CREATE YOUR OWN UNIQUE STAGE LOOKS

ADD YOUR OWN FLAIR WITH DIY BLING AND ACCESSORIES

BASIC BASES

MIX AND MATCH LAYERS!

WWW.DANCEHAPPY.CA



ABOUTUS!

Dance Happy is so proud to introduce the first costume catalogue designed just for YOU!

Dance Happy strives to be the first dancewear brand created specifically for the recreational dance world. A huge and important part of the dance world has been overlooked at every turn, until now!

Here at Dance Happy, we believe that every body is a dancer's body. All of our costume and Dancewear designs are created with coverage, simplicity, comfort and inclusivity in mind.

Unisex designs are generously cut to fit every body and every design is available from a size Toddler 2 to Adult 3XL, for the ultimate cohesiveness with even the most diverse groups.

Design an entire costume with us or combine our costume pieces with basic dancewear many dancers already have!

Join us as we bridge the gap in the Dancewear world with amazing looking costume pieces for any budget.

WHAT'S IN A SIZE?

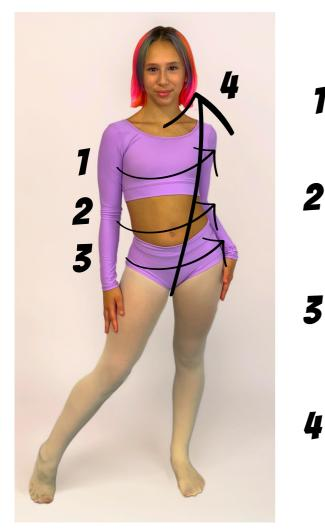
We believe that every body is a dancer's body and we try to reflect that in our sizing. Generous cuts are unisex in every style and every single piece is available from a size Toddler 2 to Adult 3XL.

Below you will find a helpful guide on how to take measurements for your dancers. Choose a size based on the largest measurement that matches and don't be afraid to size up Our designs have generous cuts that will stay where intended even with a little room. And we all know how fast a dancer can grow without warning!

Have your dancer stand with their feet hip width apart, their arms to their sides. and using their best posture. Using a soft tape, measure taught but not tight.

7

4



Measure the chest around the fullest part of the bust, wearing their preferred undergarments.


Measure the waist at the dancer's natural waist; the narrowest part of the torso. This is usually an inch above the navel.

Measure the hips at the fullest part. This is usually level with the tailbone.

Measure the girth from one shoulder, across the torso, through the crotch and back up to meet the shoulder. Be sure your tape is snug!

Find our inch-by-inch size chart on our website with all product pictures for easy reference!





Lets Go. , Use this guide along with our online , product ordering catalogue to create something great! <u>www.dancehappy.ca</u>



ONE OF A KIND

Create a look like no other Mix and Match base layers and add your own touches to make a masterpiece fit for your vision!





GET THIS LOOK!

Front Style	
Pinch Front	\sim

Leotard Style Halter Leotard

Skirt Style

Mesh Skirt - Knee Length

MAKE IT YOUR OWN!

- Fabric Flowers
- Rhinestones
- Floral Appliqués

- Mesh Scarves
- Sparkly jewellery
- Floral Hairpieces
- 6





GET THIS LOOK!

Front Style	
Flat Front	~

Leotard Style

Long Sleeve Leotard

Skirt Style

Tutu Skirt with Overlay

MAKE IT YOUR OWN!

- Fabric Flowers
- Rhinestones
- Floral Appliqués

- Bows
- Sparkly jewellery
- Floral Hairpieces





GET THIS LOOK!

Front Style Pinch Front

Leotard Style

Tank Leotard

Skirt Style

Mesh Skirt - Uniform Length~

MAKE IT YOUR OWN!

- Fabric Flowers
- Rhinestones
- Floral Appliqués

- Mesh Scarves
- Sparkly jewellery
- Floral Hairpieces
- 8





GET THIS LOOK!

Front Style	
Pinch Front	~

Leotard Style

Camisole Leotard

Skirt Style

Romantic Tutu

MAKE IT YOUR OWN!

- Fabric Flowers
- Fairy Wings
- Floral Appliqués

- Tulle Bows
- Sparkly jewellery
- Floral Hairpieces





GET THIS LOOK!

\sim
\sim
~

Skirt Style

Tutu skirt with overlay

MAKE IT YOUR OWN!

- Big Bows
- Rhinestones
- Gauntlet Gloves

- Sequinned Fedoras
- Sparkly jewellery
- Rhinestone Hairpieces
- 10



IMAGINE THE POSSIBILITIES

Let your imagination run wild with endless possibilities and combinations. Create your very own unique and affordable look.





GET THIS LOOK!

Front Style	
Flat Front	~
Top Style	
Tank Crop Top	~
Shorts Style	

Midrise Long Shorts

MAKE IT YOUR OWN!

- Fabric Bows
- Rhinestones
- Matching Scrunchies

- Sequined Fedoras
- Sparkly jewellery
- Ruched Legwarmers
- 12





GET THIS LOOK!

Front Style

Flat Front

Top Style

Short Sleeve Crop Top


Slacks Style

Knee Length Slacks

MAKE IT YOUR OWN!

- Floral Appliqés
- Rhinestones
- Mesh Scarves

- Sequined Fedoras
- Matching Scrunchies
- Neckties
- 13





GET THIS LOOK!


Top Style Relaxed Tee Crop Top Legging Style Full Length Leggings Waistband Style Highrise

MAKE IT YOUR OWN!

- Fun Hats
- Sports Team Number Appliqués
- Studded Belts

- Sequined Fedoras
- Sparkly jewellery
- Bowties
- 14





GET THIS LOOK!

Front Style	
Flat Front	~

Leotard Style

Tank Biketard

Skirt Style

Mesh Skirt - Uniform Length \sim

MAKE IT YOUR OWN!

- Mesh Scarves
- Rhinestones
- Ruched Legwarmers

- Fabric Bows
- Sparkly jewellery
- Rhinestone Hairpieces
- 15





GET THIS LOOK!

Front Style Flat Front

Leotard Style

Short Sleeve Leotard

Skirt Style

Spandex Skirt - Uniform Length ~

MAKE IT YOUR OWN!

- Fabric Bows
- Gauntlet Gloves
- Floral Appliqués

- Floral Hairpieces
- Sparkly jewellery
- Rhinestone Hairpieces
- 16





GET THIS LOOK!

Front Style	
Pinch Front	~

Leotard Style

Long Sleeve Leotard

Skirt Style

Mesh Skirt - Lyrical Length

MAKE IT YOUR OWN!

- Floral Appliqués
- Rhinestones
- Floral Hairpieces

- Mesh Scarves
- Sparkly jewellery
- Hand Fans
- 17



GLAM IT UP OR TONE IT DOWN

Get exactly the feel you want when you customize your own creations. Keep it simple or add tons of bling. It's up to you!





GET THIS LOOK!

Front Style

Pinch Front

Leotard Style

Camisole Leotard

Skirt Style

Tutu Skirt with Overlay

`

MAKE IT YOUR OWN!

- Floral Appliqués
- Rhinestones
- Floral Hairpieces

- Fairy Wings
- Sparkly jewellery
- Rhinestone Tiaras
- 19





GET THIS LOOK!

Front Style Pinch Front Top Style Camisole Crop Top Brief Style Highrise Banded Brief

. . . .

Skirt Style

Mesh Skirt - Lyrical Length

MAKE IT YOUR OWN!

- Floral Appliqués
- Rhinestones
- Floral Hairpieces

- Mesh Scarves
- Sparkly jewellery
- Rhinestone Hairpieces
- 20





GET THIS LOOK!

Front Style	
Pinch Front	`

Leotard Style

Halter Leotard


Skirt Style


Tutu skirt with overlay

MAKE IT YOUR OWN!

- Feather Boas
- Rhinestones
- Sequinned Fedoras

- Gauntlet Gloves
- Sparkly jewellery
- Rhinestone Hairpieces





GET THIS LOOK!

Front Style	
Pinch Front	~

Leotard Style

Camisole Leotard

Skirt Style

Mesh Skirt - Knee Length

MAKE IT YOUR OWN!

- Floral Appliqués
- Rhinestones
- Floral Hairpieces

- Mesh Scarves
- Sparkly jewellery
- Fabric Bows





GET THIS LOOK!

Front Style	
Flat Front	\sim

Leotard Style

Long Sleeve Leotard

Skirt Style

Tutu Skirt with Overlay

MAKE IT YOUR OWN!

- Floral Appliqués
- Rhinestones
- Floral Hairpieces

- Fabric Bows
- Fairy Wings
- Rhinestone Hairpieces



SIMPLE AND TIMELESS

Keeping it simple has never looked better! Slacks and Tees stand alone or can be layered, mixed and matched with any base piece.





GET THIS LOOK!

Top Style Relaxed Tee Crop Top

Slacks Style Long Slacks

MAKE IT YOUR OWN!

- Sequinned Fedoras
- Mesh Scarves
- Bowties

- Slip on Neckties
- Colourful Sneakers
- Sports number Appliqués
- 25





GET THIS LOOK!

Top Style Short Sleeve Relaxed Tee ~

Leggings Style

Full Length Leggings

MAKE IT YOUR OWN!

- Sequinned Fedoras
- Rhinestones
- Clip on Bowties

- Fun Sneakers
- Sports Appliques
- Mesh Scarves
- 26





GET THIS LOOK!

Top Style

Short Sleeve Relaxed Tee ~

Leggings Style

Full Length Leggings

 \sim


Vest Style

Navy Trim and Buttons

MAKE IT YOUR OWN!

- Clip on Bowties
- Slip on Neckties
- Sequinned Fedoras

- Top hat and Cane
- Fun Sneakers
- Circus props



LAYER YOUR WAY TO SUCCESS

Transition from one style to another with the change of a skirt and get 2 costumes in 1, or use our layers with your dancers' own wardrobes and layer your way to budget success!





GET THIS LOOK!

Front Style

Pinch Front

Leotard Style Long Sleeve Leotard

Bustle Style Tulle Bustle

MAKE IT YOUR OWN!

- Matching Scrunchies
- Rhinestones
- Tulle Bows

- Ruched Legwarmers
- Sparkly jewellery
- Rhinestone Hairpieces
- 29





GET THIS LOOK!

Front Style

Pinch Front

Top Style

Camisole Crop Top

Shorts Style

Midrise Short Shorts

Bustle Style

Feather Bustle

MAKE IT YOUR OWN!

- Feather Trim Accents
- Rhinestones
- Fabric Bows

- Ruched Legwarmers
- Sparkly jewellery
- Feather Hairpieces





GET THIS LOOK!

Top Style Full Length Fitted Tee


Shorts Style Highrise Short Shorts

Bustle Style Feather Bustle

MAKE IT YOUR OWN!

- Matching Scrunchies
- Feather Headpieces
- Feather Trim Accents

- Ruched Legwarmers
- Sparkly jewellery
- Gauntlet Gloves






GET THIS LOOK!

Front Style	
Pinch Front	~
Leotard Style	
Camisole Leotard	~
Shorts Style	
Midrise Short Shorts	\sim
Bustle Style	
Tulle Bustle	\sim

MAKE IT YOUR OWN!

- Sequinned Fedoras
- Rhinestones
- Tulle Bows

- Ruched Legwarmers
- Sparkly jewellery
- Rhinestone Hairpieces
- 32



A SKIRT FOR EVERY SEASON

We make it easy to customize any skirt to suit your needs!

Every one of our skirt designs can be cut to a custom length without any stitching needed, to ensure the perfect fit every time.





GET THIS LOOK!

Flat Front

Front Style

Top Style

Short Sleeve Crop Top

Leggings Style

Highrise Capri Leggings

Skirt Style

Fringe Skirt

MAKE IT YOUR OWN!

- Sequinned Fedoras
- Rhinestones
- Fabric Bows

- Ruched Legwarmers
- Sparkly jewellery
- Rhinestone Hairpieces
- 34





GET THIS LOOK!

Top Style Crop Relaxed Tee Slacks Style Full Length Slacks

Accessory Style

Large Bow

MAKE IT YOUR OWN!

- Sequinned Fedoras
- Clip on Bowties
- Fun sneakers

- Slip on Neckties
- Mesh Scarves
- Rhinestones
- 35






GET THIS LOOK!

Front Style	
Pinch Front	\sim
Top Style	
Halter Crop Top	\sim
Shorts Style	
Highrise Long Shorts	\sim
Skirt Style	
Tutu Skirt with Overlay	\sim

MAKE IT YOUR OWN!


- Sequinned Fedoras
- Rhinestones
- Tulle Bows

- Ruched Legwarmers
- Sparkly jewellery
- Rhinestone Hairpieces
- 36



COMFORT AND COVERAGE

Whether you want to show some skin or make it modest, our costume pieces will always stay where you put them!





GET THIS LOOK!

Front Style	
Flat Front	\sim

Leotard Style Tank Biketard 🗸 🗸

Skirt Style Spandex Skirt - Uniform Lengthv

MAKE IT YOUR OWN!

- Floral Appliqés
- Rhinestones
- Fabric Bows

- Fairy Wings
- Sparkly jewellery
- Rhinestone Hairpieces
- 38





GET THIS LOOK!

Front Style

Flat Front

Top Style

Tank Crop Top

Leggings Style

Midrise Full Length Leggings ~

Skirt Style

Spandex Skirt - Uniform Length ~

MAKE IT YOUR OWN!

- Fabric Bows
- Rhinestones
- Floral Hairpieces

- Fabric Flowers
- Sparkly jewellery
- Matching Scrunchies
- 39





GET THIS LOOK!

Front Style Flat Front


Top Style Long Sleeve Crop Top

Brief Style Midrise Banded Brief

MAKE IT YOUR OWN!

- Floral Appliqués
- Rhinestones
- Fabric Bows

- Ruched Legwarmers
- Sparkly jewellery
- Rhinestone Hairpieces
- 40



EVERYONE'S A WINNER!

When your dancers look good on stage and your budget looks good on paper, everyone wins!





GET THIS LOOK!

Front Style	
Flat Front	\sim

Leotard Style Tank Biketard ~

Skirt Style Tutu Skirt with Overlay

MAKE IT YOUR OWN!

- Floral Appliqués
- Rhinestones
- Tulle Bows

- Ruched Legwarmers
- Sparkly jewellery
- Rhinestone Hairpieces
- 42





GET THIS LOOK!

~
~

Feather Bustle

MAKE IT YOUR OWN!

- Floral Appliqués
- Rhinestones
- Fabric Bows

- Ruched Legwarmers
- Sparkly jewellery
- Rhinestone Hairpieces
- 43





GET THIS LOOK!

Top Style

Short Sleeve Relaxed Tee

Leggings Style

Full Length Leggings


Vest Style

Red Trim and Buttons

MAKE IT YOUR OWN!

- Sequinned Fedoras
- Rhinestones
- Fabric Bow Ties

- Clip on Neckties
- Colourful Sneakers
- Circus Props
- 44



EVERY DANCER, EVERY SIZE

Every body is a dancer's body and we love to make sure every one of our designs is accessible to every size.

Inclusive sizing from Toddler 2 to Adult 3X means you'll never have to worry about your size ranges across groups again!





GET THIS LOOK!

Front Style	
Pinch Front	~

Leotard Style Long Sleeve Leotard V

Skirt Style


Romantic Tutu


MAKE IT YOUR OWN!

- Floral Appliqués
- Rhinestones
- Tulle Bows

- Fairy Wings
- Sparkly jewellery
- Rhinestone Hairpieces

466





GET THIS LOOK!

Front Style

Flat Front

Leotard Style

Tank Biketard

Skirt Style

Tutu Skirt with Overlay

MAKE IT YOUR OWN!

- Floral Appliqués
- Rhinestones
- Fabric Bows

- Ruched Legwarmers
- Sparkly jewellery
- Rhinestone Hairpieces





GET THIS LOOK!

Top Style Short Sleeve Fitted Tee

Leggings Style

Full Length Leggings

MAKE IT YOUR OWN!

- Floral Appliqués
- Rhinestones
- Fabric Bow Ties

- Mesh Scarves
- Clip on Neckties
- Funky Shoes



JUST THE BASICS

Keeping it simple is our goal. When all you need is a simple base, we've got you covered.



Basics with comfort, coverage and cost in mind



RUCHED LEGWARMERS

Give the perfect retro vibe!



NECK TIES Make it classy or make it sassy!



FABRIC BOWS Use as hairpieces, bow ties and more!











TULLE BOWS For a more delicate look!













Sometimes a little is a lot! Add a little accessory and get a big impact.

STAGE READY FEATHER BOAS

Fluff and go! Give any costume a sassy boost!



BAMBOO HAND FANS

Glue, paint or glitter to your heart's desire!



FAIRY WINGS

Add some delicate glittery wings for a fantasy look!



TIARAS The crowning glory to any

princess inspired costume!



TOP IT OFF!

Give your costume the perfect spice with accessories you can use as is or customize as you like!



GET YOUR TOOLS READY!

Add those special touches with the best tools at the best prices.



Check out our website for handy tutorials on how to make DIY easy!

FLORAL APPLIQUÉS

Stitch me anywhere! Add some rhinestones! Make a hairpiece!



FEATHER FRINGE TRIM

Add some shoulder accents! Make a hairpiece! Add me to props!

RHINESTONES AND RHINESTONE CHAIN

Glue or Hotfix! Add some chain for mock jewellery! Bling out your props!

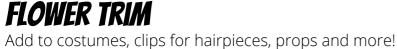
FUR TRIMS

Add a fur belly! Trim headbands with ears to match! Trim a skirt for a festive look!



ELASTIC TRIM

Make Headbands and hair ties ! Trim Props to colour match!



DO IT YOURSELF!

Get everything you need to create accent trims, matching hairpieces, colour coordinated props or just bling it out with a ton of crystals!

NEED MORE?



See a design that would work perfectly for you in a different colour or shade?

Custom fabric requests are always welcome!

Minor style changes (like single arm removal or custom leg lengths) and custom fabric requests can be accommodated and may bear an additional cost.

Contact us directly at dancehappydancewear@outlook.com with requests

We can't wait to see what you've come up with and don't forget to tag us on FB and IG with your showtime looks!

LETS CREATE!

www.dancehappy.ca